# COMP2012/G52LAC Languages and Computation Lecture 6

Equivalence of Regular Expression and Finite
Automata

Henrik Nilsson

University of Nottingham

COMP2012/G52LACLanguages and ComputationLecture 6 - p.1/28

#### This Lecture (2)

So, what class of languages do the REs describe? Smaller? Larger? Completely different?

#### In fact:

- Regular Expressions describe the Regular Languages
- Proof: translation between RE and FA
- This lecture: translation of RE into NFA

Will start by a motivating example. Time permitting, brief look at another application: scanners. Study details in your own time if of interest.

#### This Lecture (1)

- We have now seen three ways of formally describing potentially infinite languages:
  - Deterministic Finite Automata (DFA)
  - Nondeterministic Finite Automata (NFA)
  - Regular Expressions (RE)
- Because
  - a DFA is a special case of an NFA
  - any NFA can be converted into an equivalent DFA

DFAs and NFAs describe the same *class* of languages: the *Regular* languages.

COMP2012/G52LACLanguages and ComputationLecture 6 - p.2/28

### **Applications (1)**

RE to NFA conversion has important practical applications.

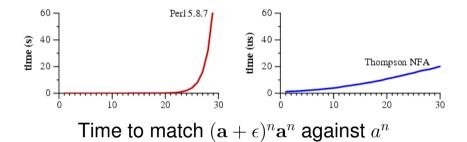
The following is a very nice, practically oriented article you should be able to fully appreciate based on what you have learned in G52MAL thus far:

Russ Cox. Regular Expression Matching Can Be Simple And Fast (but is slow in Java, Perl, PHP, Python, Ruby, ...), January 2007.

http://swtch.com/~rsc/regexp/regexp1.html

#### **Applications (2)**

Underlying message: if you're ignorant about CS theory, your code can perform really poorly. Example from the paper:



#### Note difference of time scale: 60 s vs. $60 \mu s!$

http://en.wikipedia.org/wiki/Thompson's\_construction

#### **Recap: Syntax of Regular Expressions**

- 1. ∅ is an RE
- 2.  $\epsilon$  is an RE
- 3. For all  $x \in \Sigma$ ,  $\mathbf{x}$  is an RE (Handwriting convention:  $\underline{x}$  is an RE)
- 4. If E and F are REs, so is E+F
- 5. If E and F are REs, so is EF
- 6. If E is an REs, so is  $E^*$
- 7. If E is an REs, so is (E)

These are all regular expressions.

#### **Applications (3)**

#### To quantify:

- Thompson NFA implementation a million times faster than Perl (5.8.7) when running on a 29-character string.
- Thompson NFA handles a 100-character string in under 200 microseconds; Perl would require over 10<sup>15</sup> years.

How old is the universe?

Current best estimate: 13.8 billion years ... or about  $10^{10}$  years.  $10^{15}$  years is a loong time ...

COMP2012/G52LACLanguages and ComputationLecture 6 - p.6/28

#### **Recap: Semantics of Regular Expr.**

1. 
$$L(\emptyset) = \emptyset$$

2. 
$$L(\epsilon) = \{\epsilon\}$$

3. For all 
$$x \in \Sigma$$
,  $L(\mathbf{x}) = \{x\}$ 

**4.** 
$$L(E+F) = L(E) \cup L(F)$$

5. 
$$L(EF) = L(E)L(F)$$

6. 
$$L(E^*) = L(E)^*$$

7. 
$$L((E)) = L(E)$$

#### **Translating RE to NFA (1)**

We are going to detail a "Graphical Construction" for converting an RE to an NFA that is suitable for carrying out by hand.

It can be further refined into a fully formal algorithm: see the lecture notes for details.

(Our "Graphical Construction" is a variation of Thompson's Construction. The latter translates into NFA $_{\epsilon}$ : a variation of NFA with a special  $\epsilon$ -move that does not consume any input. We don't cover NFA $_{\epsilon}$  in this module.)

COMP2012/G52LACLanguages and ComputationLecture 6 - p.9/28

#### **RE** to NFA, Case $\emptyset$

Recall:  $L(\emptyset) = \emptyset$ 

 $N(\emptyset)$ :



Note:  $L(N(\emptyset)) = \emptyset = L(\emptyset)$ ; specification satisfied

in this case.

Note: States are given without names for simplicity. Suffice as construction is graphical; states to be named at the end.

#### Translating RE to NFA (2)

#### Specification:

Let N(E) denote the NFA that results by applying the graphical construction to an RE E. Then the following equation must hold:

$$L(E) = L(N(E))$$

(Note that L is **overloaded**: the language of an RE to the left, the language of an NFA to the right.)

We proceed case by case according to the structure of the syntax of REs.

COMP2012/G52LACLanguages and ComputationLecture 6 - p.10/28

#### **RE** to NFA, Case $\epsilon$

Recall:  $L(\epsilon) = \{\epsilon\}$ 

 $N(\epsilon)$ :

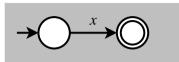


Note:  $L(N(\epsilon)) = \{\epsilon\} = L(\epsilon)$ ; specification satisfied in this case.

#### **RE** to NFA, Case x for $x \in \Sigma$

Recall: For each  $x \in \Sigma$ ,  $L(\mathbf{x}) = \{x\}$ 

 $N(\mathbf{x})$ :



Note:  $L(N(\mathbf{x})) = \{x\} = L(\mathbf{x})$ ; specification satisfied in this case.

OMP2012/G52LACLanguages and ComputationLecture 6 – p.13/28

#### RE to NFA, Case E + F (2)

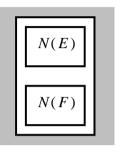
Note: Assuming specification holds for E and F,

$$L(N(E+F)) = L(N(E)) \cup L(N(F))$$
$$= L(E) \cup L(F)$$
$$= L(E+F)$$

Thus, specification holds in this case. (This is an *inductive* case.)

## **RE** to NFA, Case E + F (1)

Recall:  $L(E+F) = L(E) \cup L(F)$ N(E+F):

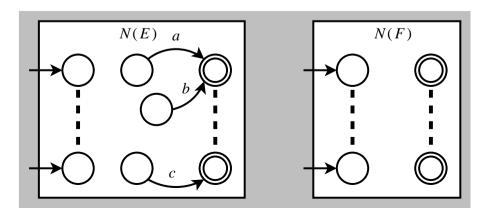


The NFAs N(E) and N(F) in parallel. The initial states of N(E+F) are the union of the initial states of N(E) and N(F).

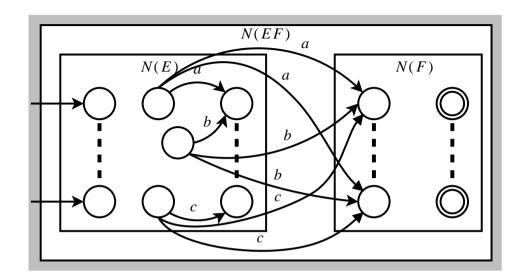
COMP2012/G52LACLanguages and ComputationLecture 6 - p.14/28

#### RE to NFA, Case EF (1)

Sub-case 1: No initial state of N(E) is accepting; i.e.  $\epsilon \notin L(N(E))$  (Recall: L(EF) = L(E)L(F))

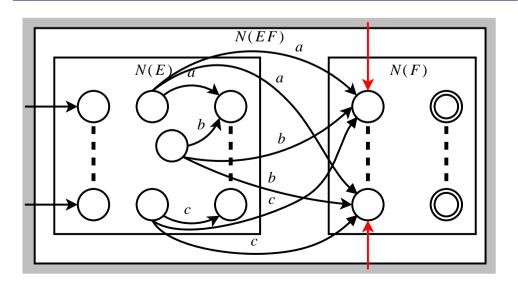


#### RE to NFA, Case EF (2)



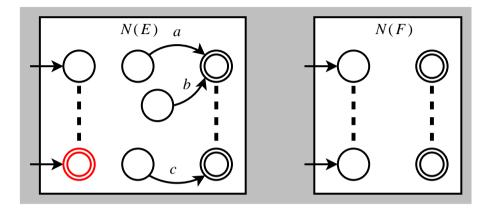
COMP2012/G52LACLanguages and ComputationLecture 6 - p.17/28

#### RE to NFA, Case EF (4)



#### RE to NFA, Case EF (3)

Sub-case 2: Some initial states of N(E) are accepting; i.e.  $\epsilon \in L(N(E))$ 



COMP2012/G52LACLanguages and ComputationLecture 6 - p.18/28

### RE to NFA, Case EF (5)

Note: Assuming specification holds for E and F,

$$L(N(EF)) = L(N(E))L(N(F))$$

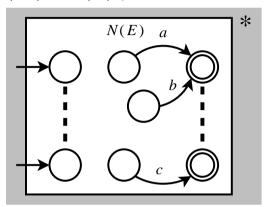
$$= L(E)L(F)$$

$$= L(EF)$$

Thus, specification holds in this case. (This is an *inductive* case.)

#### RE to NFA, Case $E^*$ (1)

(Recall:  $L(E^*) = L(E)^*$ )



COMP2012/G52LACLanguages and ComputationLecture 6 – p.21/28

### RE to NFA, Case $E^*$ (3)

Note: Assuming specification holds for E,

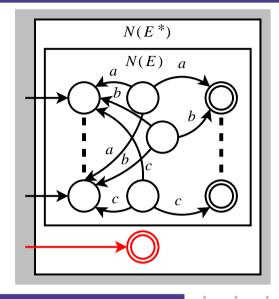
$$L(N(E^*)) = L(N(E))^*$$

$$= L(E)^*$$

$$= L(E^*)$$

Thus, specification holds in this case. (This is an *inductive* case.)

#### RE to NFA, Case $E^*$ (2)



Note the additional initial and accepting state that ensures the empty word is accepted.

COMP2012/G52LACLanguages and ComputationLecture 6 - p.22/28

#### **RE** to NFA, Case (E)

(Recall: L((E)) = L(E))

$$N((E)) = N(E)$$

Note: Assuming specification holds for E,

$$L(N((E))) = L(N(E))$$

$$= L(E)$$

$$= L((E))$$

Thus, specification holds in this case. (This is an *inductive* case.)

### Example

Systematically construct an NFA for the regular expression:

$$(\mathbf{a} + \mathbf{b})^* \mathbf{c}$$

("zero or more as or bs, followed by a single c")

Use the "graphical construction". On the white board.

COMP2012/G52LACLanguages and ComputationLecture 6 – p.25/28

## Scanning (2)

- Commonly, white space and comments are understood as token separators.
- An additional task of the scanner is often to discard white space and comments as they usually serve no purpose after the scanning.
- Regular expressions is the most commonly used formalism for describing the *Lexical Syntax* of a language; i.e. the syntax of the tokes, white space, and comments.
- In essence, a scanner is thus a finite automaton.

#### Scanning (1)

- The first stage of many real-world language processing tasks, such as a compiler, is to group individual characters into languagespecific symbols called *Lexemes* or *Tokens*:
  - Keywords (like if, then, while)
  - Literals (like 42, 3.14, 'A', "abc")
  - Special symbols and separators (like :=, (, ;)

**-** . . .

 This process is called Lexical Analysis or Scanning, and is performed by a Scanner.

COMP2012/G52LACLanguages and ComputationLecture 6 - p.26/28

## Scanning (3)

- There are many famous so called scanner generators; e.g. Lex, Flex: given regular expressions describing the lexical syntax, they produce a scanner for the language.
- Internally, they use Thompson's construction (or similar).